

Ten Independence Mall Philadelphia, Pennsylvania 19106-1574 (215) 574-6428, www.phil.frb.org

Working Papers

Research Department

WORKING PAPER NO. 99-16

ON EXCHANGE RATE REGIMES, EXCHANGE RATE FLUCTUATIONS, AND FUNDAMENTALS

Luca Dedola Sylvain Leduc

First draft: December 1998 This draft: September 1999

Working Paper No. 99-16 On Exchange Rate Regimes, Exchange Rate Fluctuations, and Fundamentals*

Luca Dedola[†] Sylvain Leduc[‡]

First Draft: December 1998 This Draft: September 1999

^{*}We thank Michael Devereux, Peter Ireland, Urban Jermann, Per Krusell, Kevin Moran, and Alan Stockman for helpful discussions, as well as seminar participants at the Banca d'Italia, Boston College, the 1999 SED Meeting, and Wharton. All remaining errors are our own. The views expressed here are those of the authors and do not necessarily represent those of the Banca d'Italia, the Federal Reserve Bank of Philadelphia, or the Federal Reserve System.

[†]Research Department, Banca d'Italia. Email: dedola.luca@insedia.interbusiness.it

[‡]Federal Reserve Bank of Philadelphia. Email: Sylvain.Leduc@phil.frb.org

Abstract

We develop a two-country, two-sector general equilibrium business cycle model with nominal rigidities featuring deviations from the law of one price. The paper shows that a model with these features can quantitatively account for the empirical fact that of the statistical properties of most macroeconomic variables, only the volatility of the real and nominal exchange rates has dramatically changed after the fall of the Bretton Woods system. In particular, we replicate some explicit non-structural tests proposed in the literature with simulated data from our artificial economy. We find that while the variability of observed fundamentals (e.g., output, money supply, and interest rates) is barely affected by the exchange rate regime, that of the exchange rate increases substantially under flexible rates.

Keywords: equilibrium business cycle, price-adjustment costs, pricing to market, exchange rate regime, exchange rate volatility, and fundamentals.

1. Introduction

The main industrial countries have experienced a wide range of exchange rate arrangements in the last two centuries, ranging between the two polar systems of fixed and flexible exchange rates. The same variety of exchange rate regimes we observe across time for an individual country also exists today across countries. A natural question arises: what are the effects of different exchange rate arrangements on aggregate fluctuations and on the international transmission of real and monetary disturbances?

Exchange rate regimes have non-neutral effects. It is a well-established fact in international finance, documented by Stockman (1983) and Mussa (1986), among others, that the type of exchange rate regime affects the behavior of the real exchange rate: the latter is much more variable under the current managed float than it was under Bretton Woods. The empirical evidence also shows that since 1973, the wild movements in nominal and real exchange rates have been highly correlated while ratios of price indices have been rather stable. Many economists view this as evidence that price rigidities matter and that they should be one of the basic ingredients in any theory of international economic fluctuations.¹

However, as pointed out by Baxter and Stockman (1989), the statistical properties of most other macroeconomic variables have remained very similar under the current managed float to what they were under Bretton Woods. More recently, Sopraseuth (1999) finds similar results for both the Bretton Woods and the European Rate Mechanism era.² This fact poses a serious challenge to any economic model, with or without nominal rigidities, in which relative prices (like the real exchange rate) play a critical role in the allocation of real quantities. One would a priori expect that a more volatile real exchange rate would be associated with an increase in the volatility of other macoeconomic series. In this vein, Flood and Rose (1995), having shown that the change in the volatility of the nominal exchange rate across exchange rate systems has no counterpart in that of any "traditional" fundamental, argue that this "suggests that exchange rate models based only on macroeconomic fundamentals are unlikely to be very successful."

In this paper we quantitatively analyze the effects of different exchange rate regimes on business cycle properties in a two-country, two-sector, dynamic general equilibrium model in which prices are sluggish in responding to shocks, as

¹Stockman (1983) argues that equilibrium models with no price rigidity may account for the non-neutrality of the exchange rate regime as well.

²Sopraseuth, moreover, uses bootstrap techniques to measure the accuracy of the given statistics of interest.

some firms face price-adjustment costs. We introduce deviations from purchasing power parity (PPP) that arise from a failure of the law of one price (LOP), postulating that some firms in both countries are able to price discriminate between markets. This imperfect pass-through in consumer prices, as pointed out by Devereux (1997) and Betts and Devereux (1998), diminishes the effect of exchange rate changes on equilibrium allocations, making our model potentially capable of accounting for the above stylized facts. In our model, we find that the real exchange rate is clearly the variable most affected by the exchange rate regime. The variability of the real exchange rate falls dramatically under a fixed exchange rate regime relative to that when the exchange rate floats. On the other hand, the volatility of most other variables is practically unchanged across the two regimes. Our model, however, falls short of replicating the volatility and persistence displayed by the real exchange rate in the floating rate period.

To better quantitatively assess whether the relative volatilities of the main macroeconomic series of our model are affected by the change in the exchange rate arrangement, we replicate the experiment conducted by Flood and Rose (1995) with the simulated data from our model economy. We find that, as in their empirical test, the variability of observed fundamentals (e.g., output, money supply, and interest rates) is barely affected by the exchange rate regime while that of the exchange rate increases substantially under the flexible exchange rate regime.

This paper complements recent research exploring the persistence and volatility of both nominal and real exchange rates in dynamic stochastic general equilibrium models with nominal rigidities, e.g. Chari et al. (1998) and Kollman (1997). While these previous papers focus more on the exchange rate properties under floating rates, we direct our attention to the effects of different exchange rate regimes on the properties of exchange rates and other macroeconomic variables. In a vein close to ours, Monacelli (1998) accounts for the increase in the variability of the real exchange rate under the current managed float, in a (semi)small open economy with nominal rigidities; nevertheless, he could not account for the Baxter and Stockman (1989) findings. Bacchetta and van Wincoop (1998) and Devereux and Engle (1998) study the impact of the exchange rate regime on macroeconomic activity looking at the impact of exchange rate risks on trade and investment in models with imperfect pass-through. Finally, Moran (1998) studies the welfare consequence of establishing a monetary union in a model similar to ours.

The rest of the paper is organized as follows. Section 2 lays down the structure of the model; we then go on to discuss the model's calibration procedure. The results are presented in Section 4, while Section 5 concludes.

2. The Model

Building from the work of Obstfeld and Rogoff (1995), we model a two-country world in which each economy is composed of two sectors: one sector produces a homogeneous good and the other sector produces a set of differentiated products.³ Specifically, the differentiated goods sector comprises a continuum of monopolistic firms, each producing a distinct differentiated good using labor and capital. These firms, contrary to the firms in the competitive sector, face convex price-adjustment costs of the type analyzed in Hairault and Portier (1993). We assume that because of barriers to trade, the monopolistic firms are able to price discriminate across markets. The homogeneous good, which is perfectly traded in world markets, is also produced using capital and labor. Capital and labor are mobile across sectors. For simplicity, we assume that investment is carried out in the homogeneous good only. To generate plausible investment volatility, we postulate a cost to adjusting the amount of capital in a country, as in Baxter and Crucini (1993). We now describe the model in more detail.

2.1. Preferences

A representative agent inhabits each economy. The agent maximizes his expected lifetime utility as given by

$$E_0\left[\sum_{t=0}^{\infty} \beta^t U\left(C^T, C^m, \frac{M'}{P}, (1-H)\right)\right]$$
(2.1)

where 4 C^T represents the agent's consumption of the homogeneous good, H represents the agent's supply of labor, M' denotes the agent's demand for nominal money balances, P is the country's price index, and C^m is an index of consumption of differentiated goods given by

$$\left[\int_0^1 (c^m(j))^{\frac{\theta-1}{\theta}} dj \right]^{\frac{\theta}{\theta-1}} \tag{2.2}$$

where $c^m(j)$ is the agent's consumption of differentiated good j, at time t. There is a continuum of these goods, with measure one. We assume that the home

³The presence of a perfectly competitive sector for which the law of one price holds across countries is a way to circumvent the indeterminacy in the level of the nominal exchange rate that may potentially arise in models with PTM and price-adjustment costs.

⁴In the text, a superscript prime variable will denote a time t+1 variable, whereas a variable with no superscript represents a time t variable. Foreign variables will be denoted by an asterisk. A superscript T represents the purely tradable good, while a superscript m denotes the imperfectly competitive sector.

country produces the goods in the interval [0, k], whereas foreign firms produce goods in the interval (k,1].

The demand for the differentiated good j, obtained by maximizing the differentiated good consumption index subject to expenditure, is given by:

$$c^{m}(j) = \left(\frac{p_{h,l}^{m}(j)}{P^{m}}\right)^{-\theta}C^{m}, \ l = h, f$$
 (2.3)

where $p_{h,h}^m(j)$ is the home currency price of the home-produced differentiated good (for $j \in [0, k]$), $p_{h,f}^m(j)$ is the home currency price of a foreign-produced differentiated good (for $j \in (k, 1]$) sold in the home country.⁵ P^m is the differentiated goods' price index:

$$P^{m} = \left[\int_{0}^{k} \left(p_{h,h}^{m}(j) \right)^{1-\theta} + \int_{k}^{1} \left(p_{h,f}^{m}(j) \right)^{1-\theta} \right]^{\frac{1}{1-\theta}}.$$
 (2.4)

2.2. Production Technologies

The production of the homogeneous and differentiated goods requires combining labor and capital using Cobb-Douglas production functions:

$$Y^{T} = A \left(K^{T}\right)^{\gamma} \left(H^{T}\right)^{1-\gamma} \quad 0 < \gamma < 1 \tag{2.5}$$

$$y^{m}(j) = A (K^{m}(j))^{\alpha} (H^{m}(j))^{1-\alpha} \quad 0 < \alpha < 1, \forall j$$
 (2.6)

where A represents an economy-wide, country-specific random technology shock.⁶

Capital accumulation is assumed to be carried out in the homogenous good only. In any given period, K will represent the capital stock in place in the home country. To have realistic investment flows (investment volatility tends to be too high otherwise), we follow Baxter and Crucini (1993) and assume that the law of motion of capital is subject to adjustment costs. The law of motion is described by the following equation:

$$K' = \psi(I/K)K + (1 - \delta)K \tag{2.7}$$

where δ is the depreciation rate and $\psi(.)$ is an increasing, concave, and twice continuously differentiable function with two properties entailing no adjustment costs in steady state: $\psi(\delta) = \delta$ and $\psi'(\delta) = 1$.

The first subscript h in $p_{h,l}^m(j)$ denotes that the good is sold in the home country, while the second subscript indicates where that good was produced.

⁶We also examined a version of the model with sector specific real shocks. The main findings of the paper were not affected, however, by this different stochastic structure.

2.3. The Firm in the Purely Tradable Good Sector

The firm's problem is the usual one:

$$\max_{K^T, H^T} \Pi^T \equiv P^T A \left(K^T \right)^{\gamma} \left(H^T \right)^{1-\gamma} - R^T K^T - W^T H^T$$
 (2.8)

where P^T , R^T , and W^T denote the nominal price of the purely tradable good, the rental rate of capital, and the nominal wage rate in the purely tradable good sector.

The problem yields the standard efficiency conditions:

$$R^{T} = P^{T} A \gamma \left(K^{T} \right)^{\gamma - 1} \left(H^{T} \right)^{1 - \gamma} \tag{2.9}$$

$$W^{T} = P^{T} A(1 - \gamma) \left(K^{T}\right)^{\gamma} \left(H^{T}\right)^{-\gamma}$$
(2.10)

2.4. Firms in the Pricing to Market Sector

We assume that firms in the PTM sector face a price-adjustment cost: when the firm decides to change the price it sets in the home (foreign) country, it must purchase an amount $\mu_h^m(j)$ ($\mu_f^m(j)$) of the homogenous good. The adjustment costs are given by the following convex functions:

$$\mu_h^m(j) = \varphi\left(p_{h,h}^m(j), p_{-1h,h}^m(j)\right)$$
 (2.11)

and

$$\mu_f^m(j) = \varphi\left(p_{f,h}^m(j), p_{-1f,h}^m(j)\right)$$
 (2.12)

The convex price-adjustment cost could be thought of as being due to customer loyalty in the presence of imperfect information (Okun (1980)). For instance, suppose consumers have imperfect information about the distribution of prices and that this information is costly to acquire. In such an environment, firms may prefer to make frequent small price changes rather than sporadic large ones. On the one hand, a firm may be unwilling to raise its price by a large amount for fear of antagonizing consumers and inducing them to search for better price offers from its competitors. On the other hand, a firm may also be reluctant to reduce its price by a large amount in such an environment. The cost for consumers to look for better prices gives an incentive to the firm to reduce its price by a smaller amount than in a world of perfect information. Of course, very little consensus has been reached on the form of these costs. Carlton (1986) concludes that there are many instances of small price changes, although a whole spectrum of pricing behavior is encountered. Kashyap (1995) reaches a similar conclusion

studying data from retail catalog prices. By having two sectors with different price flexibility, we can capture some aspects of these findings.⁷

The (postulated) presence of trade barriers makes it possible for firms to price-to-market, by choosing $p_{h,h}^m(j)$, the home-currency price they charge in the home market, to be different from $p_{f,h}^m(j)$, the foreign-currency price they charge foreign consumers. Specifically, due to the presence of a price-adjustment cost, firms choose prices and inputs to maximize profits solving the following dynamic programming problem (where we dropped the index j for simplicity):

$$J(p_{-1h,h}^{m}, p_{-1f,h}^{m}; s) = \max_{p_{h,h}^{m}, p_{f,h}^{m}, K^{m}, H^{m}} \left\{ \rho \Pi^{m} + E\left[\rho' J\left(p_{h,h}^{m}, p_{f,h}^{m}; s'\right)\right] \right\}$$
(2.13)

subject to

$$\Pi^{m} = p_{h,h}^{m} y_{h}^{m^{d}} + e p_{f,h}^{m} y_{f}^{m^{d}} - R^{m} K^{m} - W^{m} H^{m} - P^{T} (\mu_{h}^{m} + \mu_{f}^{m})$$
 (2.14)

$$y^{m} = A (K^{m})^{\alpha} (H^{m})^{1-\alpha}$$
 (2.15)

$$\mu_h^m = \varphi\left(p_{h,h}^m, p_{-1h,h}^m)\right) \tag{2.16}$$

$$\mu_f^m = \varphi\left(p_{f,h}^m, p_{-1f,h}^m\right) \tag{2.17}$$

$$y^{m} \ge y_h^{m^d} + y_f^{m^d} \tag{2.18}$$

$$y_h^{m^d} = (\frac{p_{h,h}^m}{P^m})^{-\theta} C^m \tag{2.19}$$

$$y_f^{m^d} = \left(\frac{p_{f,h}^m}{P^{*^m}}\right)^{-\theta} C^{*^m} \tag{2.20}$$

where $s \equiv (A, A^*, g, g^*, PD^m_{t-1}, PD^{*^m}_{t-1})$ denotes the aggregate state of the world in period t, with g (g^*) denoting the domestic (foreign) growth rate of money and PD^m ($PD^{*^m}_{t-1}$) representing the distributions of differentiated goods' prices in the domestic (foreign) economy. As in Rotemberg and Woodford (1992), ρ is a pricing kernel for contingent claims.

⁷Woodford (1995) shows that an adjustment-cost model of price rigidity is observationally equivalent in its implications for the aggregate price level to the Calvo (1983) setup used, for example, in Kollman (1997).

2.5. The Household

Each period the household decides how much labor to supply to the monopolistic sector, ϕH , and to the competitive sector, $(1-\phi)H$, at the nominal wages W^m and W^T , where $0 < \phi < 1$. Similarly, the household supplies a fraction, ν , of capital to the monopolistic sector and a fraction, $(1-\nu)$, to the competitive sector at the nominal rental rates R^m and R^T . In addition to the factor payments, the wealth of the household comprises the nominal money balances, M, contingent one-period nominal bonds denominated in the home currency, B(s), which pay one unit of home currency if state s' occurs and 0 otherwise, profits from the monopolistic firms, $\int_0^k \Pi^m(j)dj$, and a governmental lump-sum tax or transfer T. The household must decide how much of its wealth to allocate to the consumption of the homogeneous and differentiated goods and how much to invest and save in the form of bonds and nominal money balances, facing the following nominal budget constraint:

$$P^{T}C^{T} + P^{m}C^{m} + P^{T}I + \int_{s'} P_{b}(s', s)B(s')ds' + M' = \Omega$$
 (2.21)

where $P_b(s',s)$ is the price of the bond contingent on the state s' occurring at time t+1, given the state of the world, s, today. The agent's wealth follows the law of motion:

$$\Omega' = W^{m'} \phi' H' + W^{T'} (1 - \phi') H' + R^{m'} \nu' K' + R^{T'} (1 - \nu') K'$$

$$+ B(s') + M' + \int_0^k \Pi^{m'} (j) dj + P^{T'} T'$$
(2.22)

The household's problem can be written as the following dynamic programming problem:

$$V(\Omega; s) = \max_{C^{m}, C^{T}, B(s'), M', H, I, K', \nu, \phi} \left\{ U\left(C^{T}, C^{m}, \frac{M'}{P}, (1 - H)\right) + \beta E\left[V(\Omega'; s')\right] \right\}$$
(2.23)

subject to (2.21), (2.22), and the law of motion for capital given by (2.7).

2.6. Government

Each period the government makes a lump-sum transfer or collects a lump-sum tax (expressed in units of the tradable good) given by:

$$T = \left(\overline{M}' - \overline{M}\right) \tag{2.24}$$

The money supply evolves according to:

$$\overline{M}' = (1+g)\overline{M} \tag{2.25}$$

where g is a random variable.

2.7. Equilibrium

2.7.1. Definition

We focus on the equilibrium characterized by symmetry in the monopolistically competitive sector, defined as follows:

- a set of decision rules for the representative household and the foreign equivalent, 8 $C^{T}(\Omega; s)$, $C^{m}(\Omega; s)$, $B(\Omega; s')$, $M'(\Omega; s)$, $h(\Omega; s)$, $I(\Omega; s)$, $K'(\Omega; s)$, $\nu(\Omega; s)$, and $\phi(\Omega; s)$, solving the household's problem;
- a capital demand rule, $K^m(p^m_{-1h,h}(j),p^m_{-1f,h}(j);s)$, a labor demand rule $H^m(p^m_{-1h,h}(j),p^m_{-1f,h}(j);s)$, and a pricing function $p^m_{h,h}(p^m_{-1h,h}(j),p^m_{-1f,h}(j);s)$ and $p^m_{f,h}(p^m_{-1h,h}(j),p^m_{-1f,h}(j);s)$ solving the monopolistic firm's problem;
- a capital demand rule, $K^T(s)$ and a labor demand rule $H^T(s)$ solving the competitive firm's problem, taking prices, $P^T(s)$, $W^T(s)$ and $R^T(s)$, as given.
- $p_{h,h}^m(p_{-1h,h}^m(j), p_{-1f,h}^m(j); s) = p_{h,h}^m(p_{-1h,h}^m, p_{-1f,h}^m; s)$ and $p_{f,h}^m(p_{-1h,h}^m(j), p_{-1f,h}^m(j); s) = p_{f,h}^m(p_{-1h,h}^m, p_{-1f,h}^m; s)$ for all $j \in [0,k]$.
- $p_{h,h}^{m}(p_{-1h,h}^{m}(j), p_{-1f,h}^{m}(j); s), p_{f,h}^{m}(p_{-1h,h}^{m}, p_{-1f,h}^{m}; s), P_{b}(s', s), P^{T}(s), W^{T}(s), R^{T}(s), W^{m}(s),$ and $R^{m}(s)$ are such that the goods, money, bonds, and input markets clear.

Since the traded good is perfectly traded on world markets, the law of one price holds:

$$P^{T}(s) = e(s)P^{T^*}(s). (2.26)$$

The real exchange rate is therefore given by:

$$z(s) = \frac{e(s)P^*(s)}{P(s)}. (2.27)$$

Because some firms price-discriminate across countries, changes in the real exchange rate come from movements in the deviations from the LOP for monopolistic goods.

⁸In order to save on notation the foreign conditions are not shown.

Household A solution to the household's problem satisfies:

$$U_1\left(C^T, C^m, \frac{M'}{P}, (1-H)\right) = \lambda P^T$$
 (2.28)

$$U_2\left(C^T, C^m, \frac{M'}{P}, (1-H)\right) = \lambda P^m$$
 (2.29)

$$\lambda P_b(s', s) = S(s', s)\beta V_1(\Omega'; s')$$
 (2.30)

$$\lambda = U_3\left(C^T, C^m, \frac{M'}{P}, (1 - H)\right) + \beta E\left(V_1(\Omega'; s')\right) \tag{2.31}$$

$$\lambda(W^{m}\phi + W^{T}(1-\phi)) = U_{4}\left(C^{T}, C^{m}, \frac{M'}{P}, (1-H)\right)$$
 (2.32)

$$\chi \psi'(I/K) = \lambda P^T \tag{2.33}$$

$$\chi = \beta E \left[\lambda' (\nu R^{m'} + (1 - \nu) R^{T'}) \right] + \beta E \left[\chi' (\psi(I/K) - \psi'(I/K)(I/K) + (1 - \delta) \right]$$
(2.34)

$$W^m = W^T \tag{2.35}$$

$$R^m = R^T (2.36)$$

$$V_1(\Omega; s) = \lambda \tag{2.37}$$

where U_i and V_i represent the partial derivative of the utility function and the value function with respect to their *i*th argument, and χ is the multiplier associated with the capital evolution equation (2.7). S(s', s) denotes the transition function governing the state of the world. It gives the probability of state s' occurring at time t+1, given that the world is in state s at time t.

Firms Similarly, the problem of the monopolistic firm yields the following conditions:

$$\rho W^m = \eta A (1 - \alpha) \left(K^m(j) \right)^{\alpha} \left(H^m(j) \right)^{-\alpha}$$
 (2.38)

$$\rho R^{m} = \eta A \alpha \left(K^{m}(j) \right)^{\alpha - 1} \left(H^{m}(j) \right)^{1 - \alpha} \tag{2.39}$$

$$\rho(1-\theta) \left(\frac{p_{h,h}^{m}(j)}{P^{m}}\right)^{-\theta} C^{m} = -\rho P^{T} \varphi_{1} \left(p_{h,h}^{m}(j), p_{-1h,h}^{m}(j)\right)$$

$$-E \left[\rho' P^{T'} \varphi_{2} \left(p_{h,h}^{m'}(j), p_{h,h}^{m}(j)\right)\right] - \eta \frac{\theta}{P^{m}} \left(\frac{p_{h,h}^{m}(j)}{P^{m}}\right)^{-\theta-1} C$$
(2.40)

$$\rho(1-\theta) \left(\frac{p_{f,h}^{m}(j)}{P^{m^{*}}}\right)^{-\theta} C^{m^{*}} = -\rho P^{T} \varphi_{1} \left(p_{f,h}^{m}(j), p_{-1f,h}^{m}(j)\right)$$

$$-E \left[\rho' P^{T'} \varphi_{2} \left(p_{f,h}^{m'}(j), p_{f,h}^{m}(j)\right)\right] - \eta \frac{\theta}{P^{m^{*}}} \left(\frac{p_{f,h}^{m}(j)}{P^{m^{*}}}\right)^{-\theta-1} C^{m^{*}}$$

$$(2.41)$$

where η is the multiplier related to the distribution of output across home and foreign markets (2.18), and φ_i is the partial derivative of the cost function with respect to its *i*th argument.

Conditions (2.38) and (2.39) are the standard conditions stipulating that the firm hires labor and capital until the marginal revenue of hiring one more unit equals its marginal cost. Equations (2.40) and (2.41) indicate that the firm selects prices $p_{h,h}^m(j)$ and $p_{f,h}^m(j)$ so that the marginal benefit of raising a price equals the marginal cost. In a symmetric equilibrium, these price-setting conditions become:

$$\rho(1-\theta) \left(\frac{p_{h,h}^m}{P^m}\right)^{-\theta} C^m = -\rho P^T \varphi_1 \left(p_{h,h}^m, p_{-1h,h}^m\right) - E\left[\rho' P^{T'} \varphi_2(p_{h,h}^{m'}, p_{h,h}^m)\right]$$

$$-\eta \theta \left(\frac{p_{h,h}^m}{P^m}\right)^{-\theta} \frac{C^m}{P^m}$$

$$(2.42)$$

and

$$\rho(1-\theta) \left(\frac{p_{f,h}^{m}}{P^{m^{*}}}\right)^{-\theta} C^{m^{*}} = -\rho P^{T} \varphi_{1} \left(p_{f,h}^{m}, p_{-1f,h}^{m}\right) - E\left[\rho' P^{T'} \varphi_{2} \left(p_{f,h}^{m'}, p_{f,h}^{m}\right)\right] - \eta \theta \left(\frac{p_{f,h}^{m}}{P^{m^{*}}}\right)^{-\theta} \frac{C^{m^{*}}}{P^{m^{*}}}$$
(2.43)

By raising its price, the monopolistic firm benefits from the higher value of its output but bears the current and future costs of changing its price, as well as a lower current demand for its product.

3. Calibration

Preferences We simulate the model economy using a utility function of the form:

$$\frac{\sigma - 1}{\sigma} \ln \left[\left(\left(C^T \right)^{\omega} (C^m)^{1 - \omega} \right)^{\frac{\sigma}{\sigma - 1}} + \left(\frac{M'}{P} \right)^{\frac{\sigma}{\sigma - 1}} \right] + \upsilon \ln(1 - H).$$

The interest elasticity of money demand, σ , is known to be small but positive. We use Ireland's (1997) estimate and set it equal to 0.159. v is calibrated such that the agent spends 30 percent of his time working in steady state. We set the share parameter, ω , such that the consumption of differentiated goods makes up 50 percent of the agent's total expenditure on consumption in steady state. We set the discount factor to 0.9901, which implies a quarterly real interest rate of 1 percent.

Production We set θ =6.17. This gives a value of 1.19 for the steady state markup, which is the value estimated by Morrison (1990). This value is standard in the literature.

We assume the following quadratic form for the cost of price-adjustment function:

$$\frac{d}{2} \left(\frac{p_{h,h}^m(j)}{p_{-1h,h}^m(j)} - 1 \right)^2.$$

Therefore, there are costs to adjusting prices in steady state as in Ireland (1997). Following Aiyagari and Braun (1997), we use empirical results from the VAR literature to calibrate the adjustment cost parameter, d. We choose d such that the maximal response of employment to a one-standard-deviation impulse to the growth rate of money is the same as that reported by Christiano, Eichenbaum, and Evans (1996). Using a nonstructural VAR in which monetary shocks are identified by innovations to nonborrowed reserves, they find that a contractionary one-standard-deviation monetary innovation leads to a 0.149 percent decline in employment. This yields a value of the adjustment-cost parameter, d, equal to 6, which implies that, in steady state, the economies spend 0.1% of world output adjusting prices.

Since all the goods are traded, we used Stockman and Tesar's (1995) estimate of the labor share in the production of tradable goods and set $(1 - \gamma)$ to 0.61.

Real Shocks The economy-wide technology shocks are assumed to follow a bivariate autoregressive process:

$$\mathbf{z}^{'} = oldsymbol{\lambda}_1 + oldsymbol{\lambda}_2 \mathbf{z} + oldsymbol{\epsilon}^{'}$$

where $\mathbf{z} \equiv (z, z^*)'$, $\boldsymbol{\epsilon} \equiv (\epsilon, \epsilon^*)'$ and $\boldsymbol{\lambda}_1$ is a vector of constants and $\boldsymbol{\lambda}_2$ is a matrix of coefficients. We compute the Solow residuals from aggregate quarterly data on output and employment for the U.S. and Germany, taken from the Federal Reserve System database, for the period 1973:1-1998:3 (i.e., the floating period). As is standard in the literature, the Solow residuals are constructed as $\log y$ - $(1-0.39)\log n$, without including a measure of the capital stock. We used data on civilian employment instead of hours worked, since Germany does not compile statistics on the latter. The estimates are

$$\lambda_2 = \left[\begin{array}{cc} 0.975 & 0.004 \\ -0.015 & 0.985 \end{array} \right].$$

The standard deviations of the U.S. and German productivity shocks are 0.0037 and 0.0067, respectively, and the correlation between the innovations is 0.028.

Monetary Shocks We assume that the monetary growth rates in the two countries follow two independent autoregressive processes. We assume independence because monetary innovations are not highly correlated across countries. We estimate the following process for the U.S. and Germany using quarterly data on M1 for the (floating) period 1973:1-1998:3

$$\log g' = (1 - \rho_q) \log \overline{g} + \rho_q \log g + u',$$

where $u^{'}$ is a normally distributed error term with a standard deviation σ_{u} . For the U.S., we obtain the following estimates: $\rho_{g}=0.544$, $\overline{g}=1.0142$, and $\sigma_{u}=0.007$. In contrast, the estimation on German data yielded $\rho_{g}=0.445$, $\overline{g}=1.0189$, and $\sigma_{u}=0.008$.

4. Findings

We now assess the business cycle properties of our model economy under the two different exchange rate regimes by studying the effects of both real and monetary shocks. We begin by computing impulse-response functions to grasp some intuition on the working of our two-sector, two-country model; subsequently, in the spirit of the equilibrium business cycle literature, we analyze the second moment properties of the model, focusing on the difference in the volatility of key variables across exchange rate regimes. Finally, we set out to replicate the non-structural test of Flood and Rose (1995) using simulated data from our artificial world economy. Throughout all the exercises but the last one, we define the fixed exchange rate regime as the one in which the foreign country (credibly) pegs its currency to that of the home country.

4.1. Impulse Responses

The impulse-response experiments consist of shocking the driving process once at date 0, when both countries are at their deterministic steady state. We discuss first responses of the home and foreign economies to an unexpected increase in the home growth rate of money (equivalent to a permanent unexpected increase in the home money stock), followed by an investigation of the responses to an unexpected positive aggregate real shock to the home country.

Monetary Shock Figures 1a and 1b depict the responses, under each exchange rate regime, of key variables in each country (aggregate, tradable and PTM output, aggregate consumption, labor supply, relative price of PTM goods, inflation, and the nominal interest rate), as well as the nominal and the real exchange rate, to a one standard deviation shock to the growth rate of money (amounting to an increase of 0.6 percentage point). In all figures, the solid line corresponds to the peg and the dashed line corresponds to the flexible exchange rate regime. While the initial shock is unanticipated, the future path of the money stock is known with certainty by households, because money growth follows a known auto regressive law of motion. This means that in our model, monetary policy has real effects even when anticipated. On impact, because of the presence of the price-adjustment cost, the home nominal price of monopolistic goods reacts less than the nominal price of the perfectly competitive good, making the mark up and relative price of the former fall. As a consequence, households choose to substitute out of the competitive good into home and foreign PTM goods, since the two commodities are fairly good substitutes (the elasticity of substitution is unity in our baseline Cobb-Douglas utility), thus shifting the factors of production toward these goods in both countries. The production of monopolistic goods increases while that of competitive goods shrinks; at the aggregate level both output and especially consumption rise in the home country because the labor supply increases. The increase in consumption is due to a fall in the real interest rate, although the nominal interest rate slightly rises, following the jump in expected inflation. In subsequent periods, the anticipated inflation effect brings about an increase in the real rate, depressing consumption. Investment falls on impact, and the aggregate capital stock in the following periods declines because of the assumption that capital is a flexible price good. In our model, price stickiness, as already pointed out by Ohanian, Stockman, and Kilian (1995), imposes only an intratemporal distortion without affecting the intertemporal choice between consumption today and tomorrow, as would be the case if capital were a sticky price good, as in standard one-sector models with nominal rigidities (e.g., Kim (1995)).

As we anticipated beforehand, a floating exchange rate does not perfectly insulate the foreign country from the monetary shock occurring in the home country, with pricing-to-market and perfect capital mobility (complete asset markets). Indeed, home demand for the foreign produced monopolistic goods increases too. This triggers an increase in labor supply in the foreign country in order to meet world demand, as well as a shift of resources from the competitive to the monopolistic sector. The foreign agent has to produce more while consuming roughly the same: nominal and real interest rates are barely affected. As a consequence, aggregate consumption displays zero correlation across countries, while as in the home country, the aggregate level of output rises in the foreign country. The decrease in world production of perfectly traded commodities also puts downward pressure on the foreign relative price of PTM goods, though to a much lesser extent than in the home country. Following the monetary shock both the real and nominal exchange rates depreciate. The persistence of these exchange rate movements closely mimics the persistence of the monetary shock. As a result, the real exchange rate response to a monetary shock has a half-life of only about four quarters, significantly lower than what is found empirically.

Under a fixed exchange rate regime, the propagation of the monetary shock is quite different. Since its currency is pegged, the foreign monetary authority has to increase the rate of money growth following a monetary expansion in the home country. Thus it imports the home monetary policy and now behaves identically like the home economy. The responses of all variables in both countries are generally larger in absolute value under a fixed exchange rate regime, with the exception of the real exchange rate. This result does not seem to support the view, first spelled out by Mundell (1963), that fixed exchange rates are preferable (in the sense that output is less volatile) when the source of the shocks is mainly monetary.⁹

⁹In terms of utility, however, the welfare benefit of a fixed exchange rate system can be quite different.

Real Shock In contrast to monetary shocks, the transmission of economy-wide, country-specific real shocks is practically the same under either a fixed or a flexible exchange rate regime, as in this case the full insurance mechanism that complete markets entail is at work. The impulse-responses are presented in Figures 2a and 2b. Following a positive real aggregate shock in the home country, both inflation rates fall on impact. 10 The relative price of monopolistic goods rises in the two countries as a result of the price-adjustment cost borne by firms in this sector. Consequently, the world consumption of PTM goods falls on impact.¹¹ The foreign production of tradable goods falls on impact as the foreign agent works less (this effect is again due to complete markets) and continues decreasing as investment (not shown) flows toward the home country. In the aggregate, consumption in the two countries increases, whereas home output increases and the foreign output falls. Under floating exchange rates, both the nominal and the real exchange rates depreciate on impact following the real shock, although the magnitude of the depreciations is quite small. The real depreciation is the result of the increase in the foreign relative price of monopolistic goods relative to the home one.

It is interesting to note that the fixed exchange rate regime brings about a decrease in the volatility of the real exchange rate, with all the other variables reacting in the same way as under a float, but for the larger increase in the foreign production of the monopolistic goods relative to the home one. The necessity of defending the peg makes the foreign central bank inject money, making up for the distortion due to sticky prices in the monopolistic sector. This enhances the effects of the productivity shock.

4.2. Business Cycle Properties

We now turn to the business cycle properties of the model under a fixed and a flexible exchange rate regime. As we mentioned earlier, Stockman (1983), Mussa (1986), Baxter and Stockman (1989), and Flood and Rose (1995) find that most variables have approximately the same statistical properties under either Bretton Woods or the current floating exchange rate system. The one exception is the real exchange rate. This finding is at odds with the received view that the decrease in the volatility of the real exchange rate brought about by fixed exchange rates should be reflected in increases in the volatilities of other macroeconomic variables. This section first quantifies the effect of a change in exchange rate regime

¹⁰For simplicity, we assume the real shocks to be uncorrelated across countries for this experiment.

¹¹The response of tradable consumption is not shown, but it obviously increases.

on the statistical properties of key macroeconomic variables in the model. Then, using simulated time series from the model, we compute the statistics reported in Table 2 of Flood and Rose (1995) to assess the effect on volatilities of the likely switch to more independent monetary policies following the fall of the Bretton Woods system. Indeed, we show that the switch to greater policy independence is capable of explaining the Flood and Rose (1995) result in our setup. We compute all the statistics by logging and filtering the data using the Hodrick and Prescott filter and averaging moments across 100 simulations, each running for as many periods as the actual fixed and floating historical periods (*i.e.*, 52 and 116 quarters respectively).

Table 1. Economic Fluctuations Across Exchange Rate Regimes (in %) - Average of G7 Countries

Sys.		St. Dev.							
	z	e	z/\$	e/\$	π	Y	C	I	H
Bretton Woods	n.a.	1.90	2.74	2.25	0.70	1.81	1.22	4.10	1.62
Post-Bretton Woods	7.26	7.55	5.01	4.45	0.71	1.82	1.65	4.53	2.23

To give a simple idea of the extent of the puzzle, Table 1 reports the average standard deviations of inflation, ouput, consumption, investment, labor, and exchange rates for the G7 countries. We report both the trade-weighted exchange rates and the exchange rates against the dollar (z/\$ and e/\$). The table clearly shows that while the real and the nominal exchange rates became much more volatile in the post-Bretton Woods era, this has not been the case for the other macroeconomic variables reported in the table. For instance, the average standard deviations of output and inflation are the same under the two eras. Moreover, while consumption, investment, and employment have become more volatile, on average, since 1973, this increased volatility pales compared to the increase in the standard deviation of the real exchange rate.

Using our simulated data, Table 2 reports the standard deviation of the real and nominal exchange rates, as well as that of home inflation, output, consumption, investment, and labor. Table 3 describes the volatility of the foreign variables under the two regimes.

Table 2 shows that the variability of output under a flexible exchange rate regime is 0.8 percent, roughly one half of the variability of the G7 average output, while the volatility of aggregate consumption is 40 percent of that in the data, during the flexible exchange rate period. The standard deviation of investment is 5.8 times larger than that of output, higher than what it is in the actual

data. Aggregate output in the foreign country is more volatile than in the home country, while foreign aggregate consumption is as volatile as in the home country. Foreign aggregate output is more volatile than home aggregate output because of the higher standard deviation of the foreign real shock, under our calibration. Similarly, foreign investment is also more volatile than home investment. Table 3 also shows that the standard deviation of the foreign output is 67 percent of that in the data.

As we previously mentioned, both real and nominal exchange rates have been highly volatile under the current flexible exchange rate system. In fact, the standard deviation of either exchange rate is approximately between two and eight times that of output, depending on the country and on the exchange rate. Under our calibration, the model with a floating exchange rate regime produces variability of the real and nominal exchange rates that are 1.3 and 3.2 times the variability of home output, respectively. Therefore, the model succeeds in generating a volatile nominal exchange rate, yet this does not completely translate into a very large variability of the real exchange rate relative to aggregate output.

Table 2. Simulated Second Moments of Home Variables (in %)

Sys.		St. Dev.					
	z	e	π	Y	C	I	H
Fix	0.009	n.a	0.86	0.82	0.58	4.69	0.68
	(0.0001)		0.002	(0.007)	(0.002)	(0.004)	(0.001)
Float	1.02	2.54	0.80	0.80	0.66	4.59	0.65
	(0.004)	(0.005)	(0.002)	(0.003)	(0.003)	(0.003)	(0.003)

Comparing volatilites of variables under either a fixed or a flexible exchange rate regime, Tables 2 and 3 show that the real exchange rate is clearly the variable most affected by a change in regime. All other variables are barely influenced by the change of regime, and none experienced changes in volatility as large as that of the real exchange rate.

Table 3. Simulated Second Moments of Foreign Variables (in %)

Sys.			St. Dev				
	π	Y	C	I	H		
Fix	0.86	1.23	0.57	5.87	0.78		
	(0.002)	(0.0063)	(0.0019)	(0.0059)	(0.0025)		
Float	0.80	1.21	0.63	5.85	0.73		
	(0.0014)	(0.0024)	(0.0018)	(0.0062)	(0.0004)		

To gauge the contribution of monetary shocks to this finding, we computed the same across-regime volatilities with only real shocks. Tables 4 and 5 show the results for the home and foreign country, respectively. Now, all the variables are less volatile than in the case in which both money and real shocks are present. However, it remains that the variables most affected by the change in the exchange rate regime are the nominal and the real exchange rates. Note, also, that the real exchange rate is now much less volatile than aggregate output. This suggests monetary shocks play an important role in determining the variabilities of exchange rates when prices are sticky. This is in stark contrast to results found in open-economy flexible-price models.

Table 4. Simulated Second Moments of Home Variables (in %) - Only Real Shocks

Teal blocks							
Sys.	St. Dev.						
	z	e	π	Y	C	I	H
Fix	0.002	n.a	0.15	0.77	0.25	4.48	0.59
	(0.0001)		0.002	(0.007)	(0.002)	(0.004)	(0.001)
Float	0.005	0.01	0.16	0.77	0.25	4.48	0.59
	(0.004)	(0.005)	(0.002)	(0.003)	(0.003)	(0.003)	(0.003)

Our findings are also consistent with findings in the VAR literature measuring the effects of monetary shocks in an open economy. Both Clarida and Galì (1994) and Eichenbaum and Evans (1995), using VAR data representations under very different identifying assumptions, found most of the variability in the exchange rates to be due to monetary shocks.

Table 5. Simulated Second Moments of Foreign Variables (in %) - Only Real Shocks

Sys.			St. Dev				
	π	Y	C	I	H		
Fix	0.15	1.19	0.25	5.74	0.68		
	(0.002)	(0.0063)	(0.0019)	(0.0059)	(0.0025)		
Float	0.16	1.19	0.25	5.76	0.68		
	(0.0014)	(0.0024)	(0.0018)	(0.0062)	(0.0004)		

Finally, in Table 6 we report the impact of the exchange rate arrangement and of real and monetary shocks on the serial and cross-correlation of selected variables. The first three lines show the serial correlation of the real and nominal exchange rate and their cross-correlation. In our model, under a float, both exchange rates are less persistent than in the actual data, and monetary shocks have a dampening impact on their persistence, reflecting the fact that monetary shocks are less autocorrelated than productivity shocks. This points to a weakness in the propagation mechanism in our model, which we can see clearly from the above impulse response analysis, which showed that the real exchange rate was as persistent as the monetary shock. Note also that under the flexible exchange rate regime, the real and the nominal exchange rates are highly correlated when the simulations include all the shocks. That correlation, however, falls by more than a half when only real shocks are included. Again, this points to the importance of monetary shocks in our framework.

The last four lines of Table 6 show the correlation of the real exchange rate to the ratio of home and foreign aggregate output, the cross-country correlation of aggregate consumption, aggregate output, and the nominal money supply. The first statistics is consistent with the data for the case with both real and monetary shocks, as the real exchange rate displays basically no correlation with the ratio of output (Stockman (1998)). The model's consumption correlation across countries decreases going from a fixed to a flexible exchange rate regime. Moreover, that correlation is approximately zero when the exchange rate is allowed to float in the model. This result is due to the presence of monetary shocks. As could be seen from the impusle response functions, a monetary shock, under a flexible exchange rate regime, raises home consumption while foreign consumption remains approximately unchanged, while domestic and foreign consumption move together in response to a real shock. Thus, the presence of monetary shocks lowers the consumption correlation so much that it is roughly zero under the flexible exchange rate regime. Note, however, that the correlation of domestic and foreign output is negative in the model. Finally, as expected, the cross-country correlation of nominal money supply decreases under floating exchange rates.

Table 6. Simulated Correlations of Selected Variables

Correlations		Shc	ocks	
	All Shocks		Real &	Shocks
	Fix	Float	Fix	Float
$\rho(z)$	0.79	0.68	0.53	0.65
$\rho(e)$	n.a.	0.73	n.a.	0.69
$\rho(z,e)$	n.a.	0.90	n.a.	0.42
$\rho(z, \frac{y}{y^*})$	0.08	-0.02	0.48	-0.09
$\rho(C, C^*)$	1	-0.09	1	1
$\rho(Y, Y^*)$	-0.29	-0.35	-0.40	-0.41
$\rho(M, M^*)$	1	0.11	1	1

4.2.1. The Flood and Rose (1995) Experiment Revisited

In this section we set out to replicate the main experiment Flood and Rose (1995) conducted on a panel of eight OECD countries. They start with the observation that exchange rates are significantly more volatile under flexible exchange rate regimes than under fixed ones. They also find that the volatility of other macroe-conomic variables does not change much across exchange arrangements. As a result, they argue that models based on fundamentals will likely be unsuccessful at explaining exchange rates' movements.

Their experiment is as follows. Take a standard monetary model of exchange rate determination, first assuming perfectly flexible prices. Using a structural money-market equilibrium condition and *PPP*, the logarithm of the exchange rate can be written as:

$$e_{t} = (m_{t} - m_{t}^{*}) - \beta(y_{t} - y_{t}^{*}) + \alpha(i_{t} - i_{t}^{*}) - (\varepsilon_{t} - \varepsilon_{t}^{*}) - v_{t}$$
(4.1)

where e_t is the nominal exchange rate, m_t denotes the money stock, y_t represents real income, i_t is the nominal interest rate, and ε_t is a money demand shock. Foreign variables are denoted with an asterisk and v_t is a stationary random deviation from PPP. β and α are structural parameters representing the income and interest elasticities of money demand, respectively. Denote "traditional fundamentals" by relative money stocks and real income across countries:

$$TF_t \equiv (m_t - m_t^*) - \beta(y_t - y_t^*).$$
 (4.2)

Finally, define as "virtual fundamentals":

$$VF_t \equiv e_t - \alpha(i_t - i_t^*). \tag{4.3}$$

Under the assumption of price stickiness, a similar expression relating virtual and traditional fundamentals can be derived using a Phillips-curve equation:

$$e_{t} - \alpha(i_{t} - i_{t}^{*}) = TF_{t} - \frac{\phi}{\theta} r_{t} - \frac{\phi}{\theta^{2}} E_{t}(r_{t+1} - r_{t})$$

$$-\theta^{-1} E_{t} \left[(e_{t+1} - e_{t}) + (p_{t+1}^{*} - p_{t}^{*}) \right] + \theta^{-1} (p_{t+1} - p_{t}),$$

$$(4.4)$$

where r_t is the ex ante real interest rate while θ and ϕ are parameters characterizing the price-adjustment process. The right-hand side of the equation defines the traditional fundamentals under price stickiness:

$$TFS_{t} \equiv TF_{t} - \frac{\phi}{\theta} r_{t} - \frac{\phi}{\theta^{2}} E_{t} (r_{t+1} - r_{t})$$

$$-\theta^{-1} E_{t} \left[(e_{t+1} - e_{t}) + (p_{t+1}^{*} - p_{t}^{*}) \right] + \theta^{-1} (p_{t+1} - p_{t}).$$

$$(4.5)$$

As Flood and Rose (1995) stipulate, both traditional and virtual fundamentals are two different ways of measuring the same latent variable. Therefore, we should expect TF_t (TFS_t) and VF_t to behave similarly provided the model is a good representation of the data. However, virtual and traditional fundamentals behave very differently across exchange rate regimes. Flood and Rose (1995) show that the volatility of virtual fundamentals is much higher under the Bretton Woods system than under the current managed float, while that of traditional fundamentals does not change significantly. To statistically test for a change in volatility across exchange rate regimes, the authors assume that the change in traditional and virtual fundamentals, ΔTF_t (ΔTFS_t) and ΔVF_t , are normally distributed, so that the ratio of regime-specific sample variances is distributed as F under the null hypothesis of equal variance across exchange rate regimes. For each definition of fundamentals, Table 7 reports the ratio of the sample standard deviation under floating exchange rates relative to the sample standard deviation under Bretton Woods. In the column labeled "Data," we compute the statistic using German and U.S. data. We use data from 1960Q2 to 1972Q4 for the Bretton Woods era and from 1973Q1 to 1998Q3 for the post-Bretton Woods era. The table shows that while the null hypothesis of equal standard deviation across regimes cannot be rejected at the 5 percent confidence level for traditional fundamentals (with or without price stickiness), this is not the case for virtual fundamentals. 12 The variance of virtual fundamentals increases more than seven times across regimes.

 $^{^{12}}$ The critical values are 1.59 and 1.94 at the 5% and 10% confidence level. In Table 7, two asterisks indicate that the null hypothesis of equal volatility cannot be rejected at the 5% confidence level; one aterisk indicates that the hypothesis can be rejected at the 5% but not at the 1% confidence level.

Table 7. Volatility Ratios of First Differenced "Fundamentals" Across Exchange Rate Regimes

	Data	All Shocks	Real Shocks
VF	3.58	3.24	0.02*
Flexible-price model			
TF	1.19**	1.31**	0.94**
Sticky-price model			
TFS	1.16**	1.07**	0.62**

The second and third columns of Table 7 report the results from the simulated series of our model under all shocks and only real ones, respectively. As in Flood and Rose (1995), we set $\beta = 1$ and $\theta = \phi = 0.1$.

We ran the following experiment. Simulated data for the model's analog to the Bretton Woods period were obtained by constraining the variance of the nominal exchange rate to be no larger than 1 percent (the typical exchange rate bands under Bretton Woods) and then endogenously deriving the consistent process for the foreign growth rate of money. 13 Real shocks in both countries and home money supply shocks were set to their benchmark values. Looking at column 2 for all shocks, the results in Table 7 show that even though the null hypothesis of equal variance would be rejected in the case of TFS, our equilibrium model nonetheless gives a very similar picture to that in the actual data. In fact, the behavior of the volatility of traditional fundamentals across regimes is so close in our model that the null hypothesis of equal variance would not be rejected in our simulated data. Moreover, the model captures the increase in the variability in virtual fundamentals going from a fixed to a flexible exchange rate regime: the volatility ratio of VF is 3.58 in the data while our model generates a ratio of 3.30. The third column sheds some light on this result: the change of regime is not able to account for the change in volatility when there are only productivity shocks, as the ratio of volatility of the virtual fundamentals now falls below one going from a fixed to a flexible exchange rate regime. As the previous analysis of the variables' second moments in the model showed, monetary shocks play an important role in the dynamics of the model, allowing the model's implications to be closer to the data along important dimensions.

 $^{^{13}}$ We do this because under a *perfect* peg the volatility of the virtual fundamentals will be exactly zero, and therefore, the ratio across regimes will be infinite. In order to introduce some variability in the nominal exchange rate under the fixed rate regime, we add a shock to the nominal exchange rate. We calibrate this shock so that the standard deviation of the simulated VF under the fixed exchange rate regime is the same as in the data.

5. Conclusions

In a recent survey Taylor (1995) concludes, summarizing the evidence reported by Stockman and Baxter (1989) and Flood and Rose (1995), that "this suggests that there are speculative forces at work in the foreign exchange market which are not reflected in the usual menu of macroeconomic fundamentals."

In this paper we showed that while this quest may prove fruitful for accounting for the absolute level of volatility of the exchange rate, a rather standard general equilibrium model can satisfactorily explain the dramatic increase in the relative volatility of the nominal and real exchange rates occurring after the demise of the Bretton Woods system, as well as the relative stability in the volatility of most other macroeconomic variables. We find that using data from a calibrated version of our model, the real exchange rate is clearly the variable most affected by a change in exchange rate regime, and we successfully replicated, with data from our artificial economy, the Flood and Rose (1995) test.

The natural follow-up to this study is to conduct a rigorous welfare analysis of different exchange rate arrangements. The obvious benchmark against which to evaluate a peg of the exchange rate is the Ramsey optimal monetary policy and the implied optimal degree of exchange rate management. Indeed, one argument in favor of flexible exchange rates is the possibility to pursue an independent monetary policy for, possibly, short-run stabilization purposes. However, typical business cycle models introduce money in a way that disregards the use of monetary instruments to achieve such goals. In future work, we plan to pursue these avenues.

References

- [1] Aiyagari, S. R. and T. Braun, "Some Models to Guide the Fed," Carnegie-Rochester Conference on Public Policy (1997).
- [2] Bacchetta P. and E. van Wincoop, "Does Exchange Rate Stability Increase Trade and Capital Flows?" Federal Reserve Bank of New York Working Paper no. 9818 (1998).
- [3] Basu S. and A. M. Taylor, "Business Cycle in International Historical Perspective," *Journal of Economic Perspectives* 13(2) (1999), 45-68.
- [4] Baxter, M. and M. Crucini, "Explaining Saving/Investment Correlations," *American Economic Review* 83 (1993), 416-36.
- [5] Baxter, M. and A. C. Stockman, "Business Cycles and Exchange Rate Regime: Some International Evidence," *Journal of Monetary Economics* 23 (1989), 377-400.
- [6] Betts, C. and M. B. Devereux, "Exchange Rate Dynamics in a Model of Pricing-to-Market," Manuscript (1998).
- [7] Blanchard, O. and N. Kiyotaki, "Monopolistic Competition and the Effects of Aggregate Demand," American Economic Review 77 (1987), 647-66.
- [8] Calvo G., "Staggered Prices in a Utility-Maximizing Framework," *Journal of Monetary Economics* 12 (1983), 383-398.
- [9] Carlton, D. W., "The Rigidity of Prices," American Economic Review 76 (1986), 637-58.
- [10] Chari, V. V., P. J. Kehoe and E. R. McGrattan, "Monetary Shocks and Real Exchange Rates in Sticky Price Models of International Business Cycles," Federal Reserve Bank of Minneapolis Staff Report 223 (1998).
- [11] Christiano, L. J., M. Eichenbaum and C. Evans, "The Effects of Monetary Policy Shocks: Evidence from the Flow of Funds," The Review of Economics and Statistics LXXVIII (1996), 16-34.
- [12] Clarida, R. and J. Galì, "Sources of Real Exchange Rate fluctuations: How Important Are Nominal Shocks?" Carnegie-Rochester Conference Series on Public Policy 41 (1994), 1-56.

- [13] Darby, M. R. and J. R. Lothian, "The International Transmission of Inflation Afloat," in M. D. Bordo, ed., Money, History and International Finance: Essays in honor of Anna J. Schwartz (Chicago and London: The University of Chicago Press, 1989), 203-243.
- [14] Devereux, M. B., "Real Exchange Rates and Macroeconomics: Evidence and Theory," Canadian Journal of Economics 30(4a) (1997), 773-808.
- [15] Devereux, M. B. and C. Engle, "Fixed vs. Floating Exchange Rates: How Price Setting Affects the Optimal Choice of Exchange Rate Regime," NBER Working Paper 6867 (1998).
- [16] Eichenbaum, M. and C. Evans, "Some Empirical Evidence on the Effects of Monetary Policy Shocks on Exchange Rates," *Quarterly Journal of Eco*nomics 110 (1996), 975-1010.
- [17] Flood, R. P. and A. K. Rose, "Fixing Exchange Rates. A Virtual Quest for Fundamentals," *Journal of Monetary Economics* 36 (1995), 3-37.
- [18] Hairault, J. and F. Portier, "Money, New-Keynesian Macroeconomics and the Business Cycle," *European Economic Review* 37 (1993), 1533-68.
- [19] Ireland, P. N., "A Small, Structural, Quarterly Model for Monetary Policy Evaluation," Carnegie-Rochester Conference Series on Public Policy 47 (1997), 83-108.
- [20] Kashyap, A. K., "Sticky Prices: New Evidence from Retail Catalogs," Quarterly Journal of Economics 110 (1995), 245-74.
- [21] Kim, J., "Monetary Policy in a Stochastic Equilibrium Model with Real and Nominal Rigidities," Manuscript, Yale University (1995).
- [22] Kollman, R. "The Exchange Rate in a Dynamic-Optimizing Current Account Model of with Nominal Rigidities: A Quantitative Investigation," IMF Working Paper 97/7 (1997).
- [23] Monacelli, T., "Into the Mussa Puzzle: Monetary Policy Regimes and the Real Exchange Rate in a Small Open Economy," Manuscript, New York University (1998).
- [24] Moran, K., "Welfare Consequences of a Monetary Union: The Case of Canada," Manuscript, University of Rochester (1998).

- [25] Morrison, C. J., "Market Power, Economic Profitability and Productivity Growth Measurement: An Integrated Approach," NBER Working Paper 3355 (1990).
- [26] Mundell, R., "Capital Mobility and Stabilization Policy under Fixed and Flexible Exchange Rates," Canadian Journal of Economics 29 (1963), 475-85.
- [27] Mussa, M., "Nominal Exchange Rate Regimes and the Behavior of Real Exchange Rates," Carnegie-Rochester Conference Series on Public Policy 25 (1986), 117-213.
- [28] Obstfeld, M. and K. Rogoff, "Exchange Rate Dynamics Redux," Journal of Political Economy 103 (1995), 624-60.
- [29] Ohanian, L. E., A. C. Stockman and L. Kilian, "The Effects of Real and Monetary Shocks in a Business Cycle Model with Some Sticky Prices," *Journal of Money, Credit, and Banking* 27 (1995), 1209-34.
- [30] Okun, A. M., "Rational-Expectations-with-Misperceptions as a Theory of the Business Cycle," *Journal of Money, Credit, and Banking* 12 (1980), 817-25.
- [31] Rotemberg, J. J. and M. Woodford, "Oligopolistic Pricing and the Effects of Aggregate Demand on Economic Activity," *Journal of Political Economy* 100 (1992), 1153-1207.
- [32] Sopraseuth, T., "Exchange Rate Regimes and Business Cycle Properties: Some Stylized Facts," Manuscript, Université de Paris I Panthéon-Sorbone, (1999).
- [33] Stockman, A. C., "Real Exchange Rates under Alternative Nominal Exchange-Rate Systems," *Journal of International Money and Finance* 2 (1983), 147-66.
- [34] Stockman, A. C., "The Equilibrium Approach to Exchange Rates," Federal Reserve Bank of Richmond Economic Review 73(2) (1988), 12-30.
- [35] Stockman, A. C, "New Evidence Connecting Exchange Rates to Business Cycles," Federal Reserve Bank of Richmond Economic Quarterly 84(2) (1998), 73-89.

- [36] Stockman, A. C. and L. Tesar, "Tastes and Technology in a Two-Country Model of the Business Cycle: Explaining International Comovements," *American Economic Review* 85 (1995), 168-85.
- [37] Taylor, M.P., "The Economics of Exchange Rates," *Journal of Economic Literature* 33 (March 1995), 13-47.
- [38] Woodford M., "Comment on the Quantitative Analytics of the Basic Neomonetarist Model," *Journal of Money, Credit and Banking* 27(4) (1995) 1278-89.

Figure 1a: Responses to a Home Monetary Shock Under a Fixed and a Flexible Exchange Rate Flexible Rates - - - Fixed Rates —

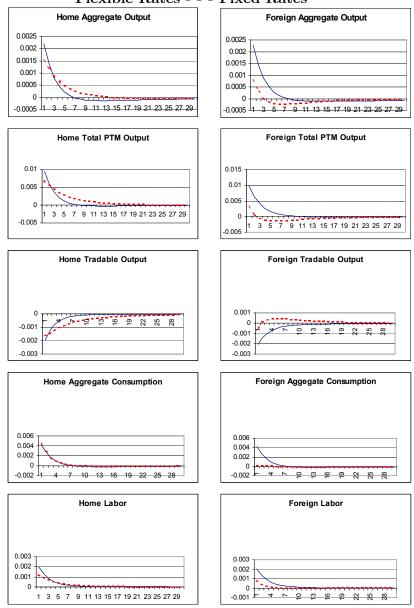


Figure 1b: Responses to a Home Monetary Shock Under a Fixed and a Flexible Exchange Rate

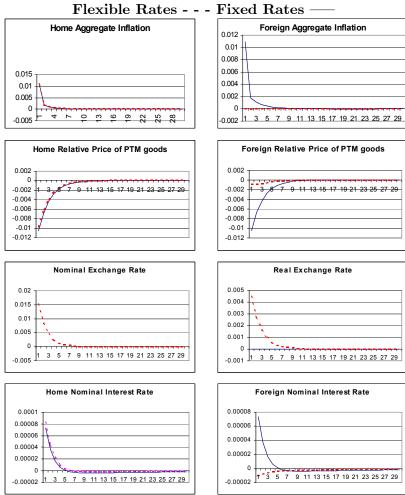


Figure 2a: Responses to a Home Real Shock Under a Fixed and a Flexible Exchange Rate Flexible Rates - - - Fixed Rates —

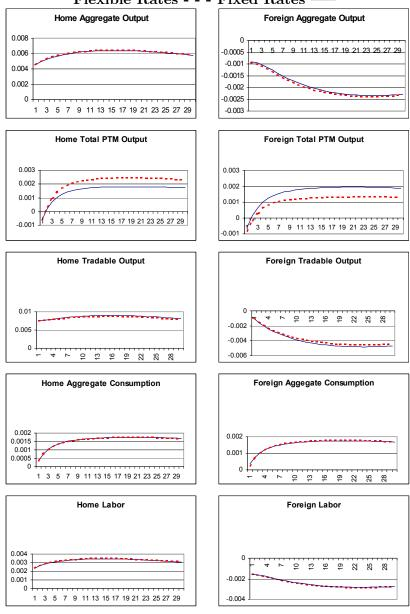


Figure 2b: Responses to a Home Real Shock Under a Fixed and a Flexible Exchange Rate

